South Carolina Education Oversight Committee (EOC) Annual Standards Assurance Form

H.4077 (R.247) as Signed by the Governor on May 18, 2018

2018-19

Document A - Application for Continued Participation in ECENC Program

Please complete the information requested below concerning your independent school. This information will be listed on the South Carolina Education Oversight Committee's website, www.eoc.sc.qov.

Independent School Name:	Bishop England High School			
Independent School Contact Person:	Michael F. Acquilano			
Independent School Address:	363 Seven Farms Drive			
City, State, Zip Code:	Charleston, SC 29492			
Independent School Telephone Number:	(843) 261- 0535			
Independent School Fax Number:	(843) 804-9462			
Independent School E-mail Address:	macquitano@charlestondiocese.org			
Independent School Website Address:	www.behs.com			

Please review the standards below based on H.4077 (R.247) as signed by the Governor on May 18, 2018. An "eligible school" is defined as "an independent school including those religious in nature, other than a public school, at which the compulsory attendance requirements of Section 59-65-10 may be met," and does not discriminate based on the grounds of race, color, or national origin. Please indicate whether your school has met each standard to ensure the following academic requirements are being met. The S.C. Education Oversight Committee reserves the right to request additional documentation to show the school is in compliance with state law.

STANDARDS	YES	NO
1. Offers a general education to primary or secondary school students.	×	
2. Does not discriminate on the basis of race, color, or national origin.	×	
3. Is located in this state.	×	
4. Has an educational curriculum that includes courses set forth in the state's diploma requirements, graduation certificate requirements (for special needs children), and where the students attending are administered national achievement or state standardized tests, or both, at progressive grade levels to determine student progress. Please	Ø	
5. Has school facilities that are subject to applicable federal, state, and local laws.	×	
6. Is a member in good standing of the Southern Association of Colleges and Schools, the South Carolina Association of Christian Schools, the South Carolina Independent Schools Association, or the Palmetto Association of Independent Schools.	Ø	0
7. Provides a specially designed program or learning resource center to provide needed accommodations based on the needs of exceptional needs students or provides onsite educational services or supports to meet the needs of exceptional needs students, or is a school specifically existing to meet the needs of only exceptional needs students with documented disabilities. Please provide a summary of the services provided based on exceptional needs of students served.	Ø	
8. Did this school receive any grants last fiscal year (July 1, 2017 until June 30, 2018) from Exceptional SC from the Educational Credit for Exceptional Needs Children Fund? Please complete Document B.	×	
9. By December 31, 2018, will your school submit school-level test score results from the prior school year on national achievement tests and individual student test scores for students who received a grant from Exceptional SC in the prior school year? Please complete Document C.	Ø	0
10. By December 31, 2018, will your school provide a "compilation, review, or compliance audit of the organization's financial statements as relating to the grants received, conducted by a certified public accounting firm"? Please complete Document D.	ឪ	

I assure that all documents submitted to the SC Education Oversight Committee for the purpose of applying as an eligible school, as defined by state law, is true, accurate, and complete under penalty of perjury in accordance with Section 16-9-10 of the South Carolina Code of Laws.

Signature:

Date: 06/01/18

Print Name of Signature Above: Michael F. Acquilano

Title: Director

Email: macquilano@charlestondiocese.org

Return this form to Melanie Barton

• Phone: 803.734.6148

E-mail: <u>mbarton@eoc.sc.gov</u>
Mail: P.O. Box 11867

Columbia, S.C. 29211

• Fax: 803.734.6167

• Physical Location:

1205 Pendleton Street Room 502 Brown Building Columbia, SC 29201


Name of Catholic school	Number of students applying	Please list the documented disabilities of the children your school plans to serve in the 2016/17 school year.	Please list the academic supports (resource room, specifically designed program, accommodations, staff, etc.) provided to these children.
Bishop England High School	Bishop England High School 51		The school provides a seperate program, Options Program, for students with Cognitive Disability or other severe learning disabilities. We provide accomodations for students with a diagnosed disability, and also provide extra assistance through a learning lab and math tutors. All staff is receives additional training yearly to assist with student with learning differences.
Blessed Sacrament Catholic School	19	speech/language, ADHD, selective mutism, Anxiety Disorder, Post Traumatic Strss Disorder, Hyperactivity, Dyslexia, Oppositional Defiant Disorder, Hypertopia Supertropia superior obligue palsy, dfect in binocular usia, Learning disabilities	Resource Room, Specific Program, Accommodations for classroom and outside assistance available.
Cardinal Newman School	Cardinal Newman School 72		Specific Program for cognitively challenged (DeLaSalle Program); resource room; special education certified teacher; accommodations for learning challenges; all staff trained in implementing accommodations; all staff trained in differentiated instruction
Christ Our King-Stella Maris Catholic School		Dysgraphia, Dyslexia, Downs Syndrome, Hearing Impairments, ADHD, Processing Disorders	Resource Room, academic accomodations, extended testing time, study skills class, individualized study sessions, teacher support, resource immersion and reading support
Divine Redeemer Catholic School	2	Deaf/Hard of Hearing & Speech or Language Impairment, ADD, Autism Spectrum Disorder	We make accommodations as possible after consultation with parents. Tutoring outside the classroom from trained staff and outside professionals.
Holy Trinity Catholic School	9	Autism Spectrum Disorder(3), Hearing Impared(1) Specific Learning Disability(1)	2 resource staff, accommodation plans for each student followed by resource staff and teachers

John Paul II Catholic School 21	ADHD, Specific Learning Disabilities, Dyslexia, Visual and Hearing Impairments, Physical Disabilities, Spectrum Disorders	
---------------------------------	---	--

Nativity Catholic School	7	Developmental Delay (Downs Syndrome)	Resource room; 1 staff member; accommodations for support plan
Our Lady of Peace Catholic School	33	ADHD, Speech and language, Developmental delay, Occupational therapy, legally blind, Autism, Fanconi anemia, orthopedic deformity, adjustment disorder (depression/anxiety), Tourette's disorder, Anxiety disorder, Coordination disorder, Congenital Club Foot, Sensory processing disorder, Learning disability	Resource teacher, Instructional Extension classes for reading and math, tutorial programs, accommodations by teacher and staff, professional development for teachers to teach students with special needs
Our Lady of the Rosary Catholic School	32	Hearing Impaired, Down's Syndrome, ADHD, Dyslexia, Autism, and all areas covered in the Arrowsmith Program.	Arrowsmith Program, Inclusion Program with support staff, accommodations provided using a Student Academic Plan
Prince of Peace Catholic School	Prince of Peace Catholic School 20 Dysle: Phys		Resource room, specifically named program, professional development for teachers
Saint John Catholic School, North Charleston	35	Autism Spectrum Disorders, Cognitive conflicts, Processing conflicts, Attention conflicts, Behavioral conflicts, Skill and Strategy conflicts, Attention Deficit Disorder - with hyperactivity, -without hyperactivity, -selective attention, - passive inattention, dyslexia, processing problems, retrieval problems, output problems, modality problems, memory problems, ADHD, separation anxiety	Newly constructed sensory room, K4 -K5 limited to 15 students, Grades 1 - 8 class size is 10 students or less, curr. flexibility to meet the needs of our students, accommodations based on student need, carefully revised and newly purchased playground equipment, teacher support staff as needed
St Anthony of Padua Catholic School	15	Speech and Hearing, ADHD, Autism Spectrum	speech and hearing pathologist Special education teacher student support team
St. Andrew Catholic School	30	Dyslexia, Cerebral Palsy, ADHD and emotional disorder, brain tumor.	Dyslexia Tutors, Shadow for the Cerebral Palsy student and student with severe learning disability and ADHD, Learning Ally-texbooks by audio device, one reading resource specialist, one certified LD teacher to work as the shadow, two part-time, certified nurses, a resource room for tutoring for shadows to accommodate individualized learning, the parish rectory being transformed into a tutor center for children diagnosed with dyslexia.
St. Anne St. Jude Catholic School, Sumter	2	Dyslexia, ADD, ADHD, Autism	Accommodations within the classroom; tutoring outside of the classroom from staff.

St. Anne Catholic School, Rock Hill	37	Autism Spectrum Disorder, Specific Learning Disability (both reading and math), Other Health Impaired, Dyslexia	Resource Room, Reading Intervention Program, Leveled Literacy Intervention, Barton Reading System, Special Education Teacher, Reading Interventionist, Guidance Couselor, Classroom Aids, Students may be pulled out for up to an hour a day for special education services or related assistance, teachers provide accommodations and modifications to the regular curriculum
St. Anthony Catholic School, Florence	13	Attention Deficit Hyperactivity Disorder, Fine Motor Delay, Expressive Language Disorder, Delayed Milestone, Visual Impairment, Short Term Memory Disorder, ADD/ ADHD, Speech disorder, Expressive Speech Delay, ADHD, Autism, OHI, Specific Learning Disability	Resource Room, Full-Time Exceptional Education Teacher, one-on-one pull out services, small group testing, collaborative teaching, classroom acccommodations from classroom teachers, environmental accommodations, social group, supportive technology
St. Elizabeth Ann Seton High School	4	Expressive Language Disorder, Delayed Milestone, Short Term Memory Disorder, ADD/ ADHD, Speech disorder, Expressive Speech Delay, ADHD, Autism, OHI, Specific Learning Disability	Accommodations within the classroom; tutoring outside of the classroom from staff.
St. Francis Catholic School	9	Dyslexia, ADD, ADHD, Autism	Learning Center that manages in class modifications and accomidations
St. Francis Xavier Catholic School	3	Mild Autism, OHI	Learning Center that manages in class modifications and accomidations
St. Gregory the Great Catholic School	5	ADHD, Speech and Hearing, Autism Spectrum	Accommodations within the classroom; tutoring outside of the classroom from staff.
St. John Neumann Catholic School	ohn Neumann Catholic School 37 ADHD, Auti Cognitive deays memory issue		Learning Center with teacher with masters in learning disability, counselor, speech pathologist, Discovery Center
St. Joseph Catholic School, Anderson		Other health impairments, Autism, Dyslexia	Accommodations through Student Academic Plan, Orton- Gillingham trained support staff
St. Joseph Catholic School, Greenville	43	Autism spectrum disorders, ADD, Dyslexia, Generalized Anxiety Disorder, ADHD, Oppositional Defiance Disorder, Specific Learning Disability in Reading, Cerebral Palsey	1.5 rooms dedicated to academic accommodations; one full-time and one part time teachers with certification in academic coaching and special education, several accommodation plans tailored to individual students; in-house tutoring/coaching

St. Joseph Catholic School,. Columbia	38	ADHD, SLD, LD, Dysgraphia, OHI	Speech therapy -private therapist, Director of Student Success (interventionist), teaching assistants for classroom support, school counselor, professional development for classroom teachers, Student Assistance Plans for all students with documented needs
St. Mary Help of Christians Catholic School	12	ADHD, Intellectual Disability, OHI, SLD, Specific Learning Disability, Executive Functioning, Orthopedically Handicapped, Visually Impaired	Resource Room, Paraprofessional one-on-one assistance as prescribed in student plan, twice-yearly meetings with parents to review/revise plans, course modifications, classroom accommodations, Counseling. Several teachers are special education certified. Principal and assistant principal have special education certifications.
St. Michael Catholic School	13	ADHD, Speech and language, Developmental delay, Occupational therapy, Autism, Tourette's disorder, Anxiety disorder	Resource room, specifically named program, professional development for teachers
St. Peter Catholic School, Beaufort	Health Impairment, Delays in Readin Dyslexia, Emotionally Disturbed, Spec Learning Disability, Speech & Langua Delays, Autism Spectrum, Sensory Integration Dysfunction, Expressive Language Disorders		We have a well established Learning/Resource Center
St. Peter Catholic School, Columbia	21	Autism, ADHD, ADD,CP,Speech,	Classroom accommodations made by classroom teachers and resource room.
Summerville Catholic School 10 Generalized Anxiety Disord		Autism spectrum disorders, ADD, Dyslexia, Generalized Anxiety Disorder, ADHD, Specific Learning Disability in Reading	Learning Center that manages in class modifications and accomidations
Reading & Written Developmental Delay, Sp The Charleston Catholic School 42 Impairment, Anxie Developmental Coordi Sensory Integration, Tou		Autism, ADHD, Learning Disorder in Reading & Written Expression, Developmental Delay, Speech & Language Impairment, Anxiety Disorder, Developmental Coordination Delay & Sensory Integration, Tourette's Syndrome, Intractable Chronic Migraines, Dysgraphia	Student Success Program, Student Success Director, and Student Success Classroom



INCLUSION FRAMEWORK

There are many definitions of inclusion associated with the field of special education. The Individuals with Disabilities Education Act of 2004 (IDEA) identifies 13 types of disabilities that can be diagnosed for the purposes of receiving special education and related/support services. In the Catholic Schools of the Diocese of Charleston, inclusion means engaging a school community in a developmental process of all stakeholders to support and sustain the continuum of inclusive practices, thereby helping schools serve the diversity of families that desire a Catholic education.

For inclusion to be successful, it must be based on a total learning environment that reflects equitability for all students. Essential components of this environment include visionary leadership, a collaborative culture and support of effective instructional practices, a refocused use of assessment, professional growth and adequate funding.

CONTINUUM OF SERVICES

INFORMAL

- Accepts student with minimal special needs
- No specialized school-based support services
- Accommodations on testing
- Possible curricular modifications and supports available to all students
- May recommend outside tutoring and counseling

DEVELOPING

- Resource allocation for defined programs and services
- Faculty includes individual/s with specialized expertise
- Students receive direct support and consultative services
- School staff professional development on learning differences and related instructional practice

RESPONSIVE

- Expanded curricula
- Direct support services
- Preparatory curriculum
- Special education and academic teachers collaborate
- May have modified curriculum for functional and life skills development

Through reflection and self-examination, guided by the teachings of Catholic social justice, each school community determines where it currently stands on the inclusion continuum.

Maintaining Inclusive Practices

- Assignment of teachers and students that reflect organizational needs for operational flexibility and classroom needs for instructional complexity.
- Construct the curriculum around diverse knowledge that reflects a pluralistic cultural heritage.
- Teaching and learning fits the demands of personal, interactive relationships between teachers and students.
- Planning is participatory that involves teachers, parents, students and administrators in collaboration to achieving desirable outcomes for the immediate and long-term future.
- Decision making processes require professional staff to identify and select a range of alternative options consistent with principles of teaching and learning and the mission of the school.
- Assessment is a collaborative process between teachers and students in order to understand and embrace student learning and possibilities for student growth.
- The school's work is evaluated through regularized assessments of educational processes, professional practices, and student outcomes by professional staff, students, parents and other stakeholders.

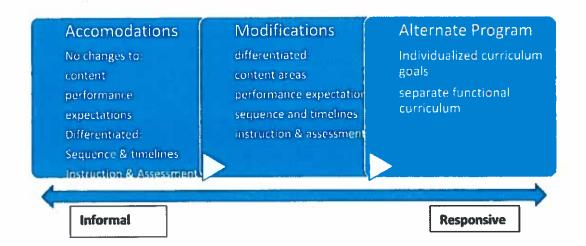
Accommodations and Modifications

Accommodations – Services or supports that help a student successfully access the subject matter and instruction to demonstrate knowledge. Accommodations do not lower academic standards.

- Content enhancements
- Alternative acquisition
- Physical changes
- Alternative responses

Modifications – Curriculum change made when a student is either taught something different from the rest of the class or taught the same information but at a different level of complexity.

- Teaching less content
- Teaching different content
- Performance expectations



Support services are most effective when the special educator works with the student's teachers to collaborate in determining important skills and concepts in the curriculum that are essential for academic achievement. These services should focus on development of skills and strategies required to learn across content areas as well as key concepts. Accommodations are most effective when students receive direct instruction and ongoing support in learning how to use accommodations identified as most appropriate for their individual learning needs.

Presentation accommodations - allow students to work with instructional materials to eliminate or reduce the need to read standard print.

- Large print materials
- Use of visual cues to highlight important information
- · Written notes, outlines, and instructions
- Braille
- Graphic organizers
- Computer or human reader
- Electronic audio materials
- Amplification devices
- Video materials

Response accommodations — allow students to work in alternate ways to present, organize or solve problems.

- Dictate to a scribe
- Type on or speak to word processor or recorder
- Type on Brailler
- Calculation devices
- Spelling and grammar assistive devices
- Visual organizers

Graphic organizers

Timing accommodations – allow students to work in alternate ways to present, organize or solve problems.

- Extended time
- Multiple or frequent breaks
- Change schedule or order of activities
- Divide long term assignments into segments

Setting accommodations – change where a student receives instruction either within the classroom or by offering an out of class location for the student.

- Change location to reduce distractions
- Change location so student does not distract others
- Change location to increase physical access
- Change location to access special equipment

Responsive Schools

Responsive schools are to be prepared to engage students with a broad range of learning needs with a variety of options in curriculum instruction and support services. A school support team that includes administration, counselors, general and special education teachers develops these services, based on individual students' assessed strengths and needs. The team's goal is to collaborate on strategies to assist teachers to meet the needs of the school's diverse student population.

Inclusion in responsive schools means support services are provided in and out of class for the integration of instructional accommodations and student centered instructional practices. This may mean adding a curriculum domain to a course of study to develop a wide range of skills needed to be a successful learner. Three skill areas where students may need specific instruction and support to develop their ability to manage the general curriculum are personal development skills, process skills and expression skills.

- Personal development skills competencies that focus on time management, organization and personal discipline.
- Process skills competencies that help students engage in activities associated with school learning.
- Expression skills allow students to demonstrate their learning by successfully responding to tests and assignments.

Modification types in responsive schools include reducing required work, simplifying instructional materials, teaching less content and teaching different content.

CONTINUUM OF ASSESSMENT

Inclusive assessment practices require each adult to support the understanding that every student can access the curriculum, and that a quality assessment program will provide the

evidence. It is important to articulate assessment practices to the public through its mission, discuss regularly in faculty meetings and to inform parent and students thoroughly of the assessment's components.

INFORMAL

- Assessment data used to inform the instruction of the entire class. Tools selected broadly on the learning objectives of the call as a whole.
- Assessment is limited to tools and methods available to individual teachers with no specialists available, therefore, possibly less systemic.

DEVELOPING

- IN ADDITION TO THE INFORMAL STRATEGIES
- Consult with the learning specialist to use assessment data to tweak individual learning plans for students with special needs to determine accommodations or modifications.
- Consultation with learning specialist for alternative authentic assessment methods best suited to individual student characteristics.

RESPONSIVE

- IN ADDITION TO THE INFORMAL AND DEVELOPING STRATEGIES
- Assessment data used for systematic planning for students with disabilities to include interventions.
- Additional staff, resources and assistive technology available. Accommodations tailored to student needs to better-set future goals.

CONTINUUM OF PROFESSIONAL DEVELOPMENT

Upon initiating an inclusive program, the first step is to evaluate the readiness of the school to carry out this initiative, establish goals, and then begin strategically planning the implementation. A key component of the planning process must include a substantial professional development plan that addresses the multiple needs of the entire faculty. Professional development is critical for teachers with students with "hidden disabilities", such as learning disabilities, emotional disabilities and attention deficit/hyperactivity disorder. Because of the nature of these disabilities, determining the needs and assistance required can be a challenge for parents, educators and students.

For a professional development program to be effective, it must be responsive to the needs of the faculty and occur over an extended period. Some topics for inclusion professional development are broad while others very specific depending on the environment and situation. Specific topics may include medication concerns, priority-scheduling, length of exams, course load, uniforms, and organizational demands.

INFORMAL

 Educate the faculty of students with disabilities in the school whether formally diagnosed or not.

- Plan effectively for successful student outcomes.
- Motivate faculty regarding their responsibility to respond to the needs of the students with disabilities as part of the school's mission, values and beliefs.
- Clarify the role of the classroom teacher in educating students with disabilities, including identification of possible disabilities.

DEVELOPING

- Increase the faculty's collaboration, communication and comfort level with educating students with disabilities.
- Build understanding among faculty, through collaboration and cooperation, as to how
 the specific needs of the students with disabilities can be achieved with and without
 specialized training.
- Connect inclusion special services provided by the school to its Catholic identity, mission, values and beliefs.
- Expand teachers' curricular planning and instructional methodology skills to improve not only those students with special needs, but also all students.

RESPONSIVE

- Make sure new faculty members have the necessary information to participate fully in the education of students with special needs.
- Assurance of on-going access to research, participation in quality professional
 development opportunities and professional reading to ensure the success of the services
 offered the school.
- Contribute to the school's mission of inclusion of all students in the learning environment through communication, collaboration and leadership activities.

SUMMARY

It takes all, not one, to make inclusion successful in a Catholic school. Administration, faculty, staff, parents and students must work together to engage the entire school community in embracing the philosophy that supports and sustains the inclusive practices. The Inclusive School has an important ministry, beyond the ministry of Catholic education, to serve the diversity of families that desire a Catholic education for their children.

Many thanks to Juliana M. Taymans, Ph.D. and Michael Termini, Psy.D for their insightful work on Inclusive Catholic Schools: A Matter of Possibilities

Document B Grants Received

Application for Continued Participation Educational Credit for Exceptional Needs Children (ECENC) Program 2018-2019

Independent School Name: Bishop England High School

An independent school continuing to participate in the Educational Credit for Exceptional Needs Children for Fiscal Year 2018-19 is required to submit the following information:

Total number of grants and total amount of grants received in the preceding fiscal year, from July 1, 2017 through June 30, 2018.

Please complete the following chart. If no grants for any qualifying student were received from Exceptional SC in Fiscal Year 2017-18, please indicate with "0" grants received and "\$0" in total amount of grants received.

Total Number of Grants Received	Total Amount of Grants Received	
51	\$249,675.00	

Total number of grants is the number of individual children/students who received a grant even if the school received more than one grant for a specific child/student. The total amount of grants per child/student should not have exceeded \$11,000.

Document C Student Assessment Data

Application for Continued Participation Educational Credit for Exceptional Needs Children (ECENC) Program 2018-2019

Independent School Name: Bishop England High School

An independent school applying for continued participation in the Educational Credit for Exceptional Needs Children Program for Fiscal Year 2018-19 is required to submit the following information by December 31, 2018:

Student test scores, by category, on national achievement or state standardized tests, or both, for all grades tested and administered by the school receiving or entitled to receive scholarship grants pursuant to this section in the previous school year. The school shall also provide individual student test scores on national achievement or state standardized tests, or both, for any student in grades one through twelve who received a grant from the program during the prior school year. The information must be used to provide program level reports to determine whether students participating in the program have experienced measurable improvement. Students with disabilities for whom standardized testing is not appropriate are exempt from this requirement.

Section 12-6-3790(E)(1)(b)

The information will be used to issue an annual report.

Annually, the Education Oversight Committee shall issue a report to the General Assembly documenting the impact of the Educational Credit for Exceptional Needs Children Program on student achievement. In addition, the report must include information on individual schools if at least fifty-one percent of the total enrolled students in the private school participated in the Educational Credit for Exceptional Needs Children Program in the prior school year. The report must be according to each participating private school, and for participating students, in which there are at least thirty participating students who have scores for tests administered. If the Education Oversight Committee determines that the thirty participating-student cell size may be reduced without disclosing personally identifiable information of a participating student, the Education Oversight Committee may reduce the participating-student cell size, but the cell size may not be reduced to less than ten participating students.

Section 12-6-3790(E)(6)

Schools applying for continued participation in the ECENC Program must provide the following:

1. School-level assessment results for school year 2017-18 on national achievement tests for all grades tested in the school and for each grade with at least 10 students tested. Information should be provided for English language arts (reading) and mathematics achievement of students in the grade. Examples include: TerraNova, Stanford 10, Iowa Test of Basic Skills, etc. For grades 9-12, the school may provide average PSAT, SAT, ACT, or other scores as appropriate.

For schools that specifically exist to meet the needs of only exceptional needs students with documented disabilities, the EOC will work with the schools to provide information (including formative assessments, portfolios, etc.) that document the students' academic and social development.

How many students were enrolled in your school in 2	2017-18?	656
	-	

The following is a **template** that you may use for reporting purposes. For questions, contact the EOC office.

National Percentiles, Mean (Average) Scale Scores, Grade Equivalents, etc.

Grade English language arts (Reading)

All schools within the Diocese of Charleston utilize MAP testing.

2. Individual student test scores on national achievement tests for any child who received a grant from the program during the 2017-18 school year. No personally identifiable information will be published; instead, the information will be aggregated at the school or state level as stipulated in law.

Each school will have access to a secure data portal to upload individual student assessment results, which will include personally identifiable information. The portal will capture, at a minimum, the following information:

- Name of the student who received a grant from Exceptional SC in the prior school year along with data including date of birth, sex, grade level, etc. to ensure that the assessment results can be matched to the individual student who received a grant;
- For each student who received a grant, the results of a national assessment or assessments in 2017-18 and if possible, in 2016-17 as well to document academic growth. The name of the assessment as well as scale scores for students or national percentile ranks must be included; and
- If a student received a grant but due to the student's exceptional needs was not able to be assessed with a national assessment, the school must provide an explanation by student of the reason why a national assessment was not administered and how the school is measuring academic and personal growth for each student not assessed.


Please identify one staff person from your school who will provide the individual student test scores from this school:

Name: <u>Michael F. Acquilano</u>

Title: <u>Director</u>

Telephone Number: <u>843-261-0420</u>

Email Address: macquilano@charlestondiocese.org



June 1, 2018

Education Oversight Committee Attn: Melanie Barton, Executive Director P.O. Box 11867 502 Brown Building Columbia, SC 29211

Dear Mrs. Barton:

Per your request, please note the testing requirements for our Catholic schools within the Diocese of Charleston.

Grades: K – 10th grade: MAP Testing

Grades 7th - 12th grade: MAP with PSAT/SAT/ACT

As you would expect with some students, a PSAT in 7th grade is too early. In our system, we do our best to test students in the higher grades according to their positioning and expected path for the coming year(s). We do not <u>solely</u> test to track yearlong performance, but test to assist in adjusting our teaching methods to each individual student. MAP testing is the most widely used test through 10th grade in our Diocese.

If you have any questions or concerns, please contact me directly at (843) 261-0535 or macquilano@catholic-doc.org.

Sincerely In Christ,

Michael F. Acquilano, J.D.

Michael J. Acquiland

Director

Cc: Ms. Hope Johnson-Jones, Executive Assistant

Summary - Aug 2017 - Jul 2018

PSAT/NMSQT Fall 2017

10th grade

Mean To	tal Score	Mean	ERW Score	Mean	Math Score	Participation	
1020 3	320 to 1520	527	160 to 760	492	160 to 760	157 Total test takers	
58% Met Both B	Benchmarks	90% Met ERV	V Benchmark	60% Met Ma	th Benchmark	Percentage of Test Taker Populati Female 54% Male 46%	on by Sex No Response 0%

11th grade

Mean Total Score	Mean ERW Score	Mean Math Score	Participation
1067 320 to 1520	547 160 to 760	520 160 to 760	177 Total test takers
	0.00 M + 50 M D = 1		Percentage of Test Taker Population by Sex
53% Met Both Benchmarks	86% Met ERW Benchmark	54% Met Math Benchmark	Female 46% Male 54% No Response 0%

PSAT 8/9 Fall 2017

9th grade

Mean Total Score	Mean ERW Score	Mean Math Score	Participation
950 240 to 1440	490 120 to 720	459 120 to 720	156 Total test takers
59% Met Both Benchmarks	85% Met ERW Benchmark	62% Met Math Benchmark	Percentage of Test Taker Population by Sex Female 42% Male 58% No Response 0%

Document D Compilation, Review or Compliance Audit

Application for Continued Participation
Educational Credit for Exceptional Needs Children (ECENC)
2018-2019

Independent School Name: Bishop England High School

An independent school applying for or continuing to participate in the Educational Credit for Exceptional Needs Children Program is required to submit the following information:

"a copy of a compilation, review, or compliance audit of the organization's financial statements as relating to the grants received, conducted by a certified public accounting firm."

By law the compilation, review or compliance audit will be posted online at www.eoc.sc.gov.

Please answer the following questions:

	YES	NO
Did your school receive from Exceptional SC any grants in the prior fiscal year, between July 1, 2017 and June 30, 2018?	Ø	
If Yes, will your school submit to the EOC a compilation, review, or compliance audit of the school's financial statements as relating to the grants received during the prior fiscal year and conducted by a certified public accounting firm by December 30, 2018? Failure to provide the compilation, review or compliance audit will result in your school's removal as an eligible school under the ECENC program.	×	0
If No, will your school submit to the EOC a compilation, review, or compliance audit of the school's financial statements as relating to the grants received and conducted by a certified public accounting firm by June 30, 2019 to the EOC if you receive grants from Exceptional SC this fiscal year between July 1, 2018 and June 30, 2019? Failure to provide the compilation, review or compliance audit will result in your school's removal as an eligible school under the ECENC program.	N/A	0

FINANCIAL STATEMENTS

As of and for the Years Ended June 30, 2018 and 2017

And Report of Independent Auditor



TABLE OF CONTENTS

REPORT OF INDEPENDENT AUDITOR	1
FINANCIAL STATEMENTS	
Statements of Financial Position	2
Statements of Activities and Changes in Net Assets	3-4
Statements of Cash Flows	5
Notes to the Financial Statements	6-19



Report of Independent Auditor

To Bishop Robert E. Guglielmone Bishop of Charleston Chancery of the Diocese of Charleston Charleston, South Carolina

We have audited the accompanying financial statements of the Chancery of the Roman Catholic Diocese of Charleston (a South Carolina corporation), which comprise the statements of financial position as of June 30, 2018 and 2017, and the related statements of activities and changes in net assets and cash flows for the years then ended, and the related notes to the financial statements.

Management's Responsibility for the Financial Statements

Management is responsible for the preparation and fair presentation of these financial statements in accordance with accounting principles generally accepted in the United States of America; this includes the design, implementation, and maintenance of internal control relevant to the preparation and fair presentation of financial statements that are free from material misstatement, whether due to fraud or error.

Auditor's Responsibility

Our responsibility is to express an opinion on these financial statements based on our audits. We conducted our audits in accordance with auditing standards generally accepted in the United States of America. Those standards require that we plan and perform the audits to obtain reasonable assurance about whether the financial statements are free from material misstatement.

An audit involves performing procedures to obtain audit evidence about the amounts and disclosures in the financial statements. The procedures selected depend on the auditor's judgment, including the assessment of the risks of material misstatement of the financial statements, whether due to fraud or error. In making those risk assessments, the auditor considers internal control relevant to the entity's preparation and fair presentation of the financial statements in order to design audit procedures that are appropriate in the circumstances, but not for the purpose of expressing an opinion on the effectiveness of the entity's internal control. Accordingly, we express no such opinion. An audit also includes evaluating the appropriateness of accounting policies used and the reasonableness of significant accounting estimates made by management, as well as evaluating the overall presentation of the financial statements.

We believe that the audit evidence we have obtained is sufficient and appropriate to provide a basis for our audit opinion.

Opinion

In our opinion, the financial statements referred to above present fairly, in all material respects, the financial position of the Chancery of the Roman Catholic Diocese of Charleston as of June 30, 2018 and 2017, and the changes in net assets and its cash flows for the years then ended in accordance with accounting principles generally accepted in the United States of America.

Greenville, South Carolina October 15, 2018

Charry Behant LLP

STATEMENTS OF FINANCIAL POSITION

JUNE 30, 2018 AND 2017

	2018	2017
ASSETS		
Cash and cash equivalents	\$ 20,317,895	\$ 17,415,476
Investments	14,724,656	7,102,769
Funds held in trust by affiliate:		
Pooled investments	34,285,932	32,815,186
Receivables from other Diocesan entities:		
Loans receivable, net	39,938,488	42,388,645
Other receivables, net	872,861	506,358
Other receivables	207,631	137,706
Other assets	2,053,533	2,090,464
Property and equipment, net	 38,285,124	 33,270,366
Total Assets	\$ 150,686,120	\$ 135,726,970
LIABILITIES AND NET ASSETS		
Liabilities:		
Accounts payable and accrued expenses	\$ 870,057	\$ 793,604
Deposits and loan funds payable	57,802,487	44,505,800
National Collections and other payables	1,855,023	1,856,619
Interest rate swap agreement	5,022	34,484
Bonds payable, net	22,931,348	 23,943,959
Total Liabilities	 83,463,937	71,134,466
Net Assets:		
Unrestricted:		
Designated	36,769,496	35,188,036
Operating	 15,712,385	15,844,791
Total Unrestricted	52,481,881	51,032,827
Temporarily restricted	5,741,221	4,760,596
Permanently restricted	 8,999,081	 8,799,081
Total Net Assets	67,222,183	 64,592,504
Total Liabilities and Net Assets	\$ 150,686,120	\$ 135,726,970

STATEMENT OF ACTIVITIES AND CHANGES IN NET ASSETS

YEAR ENDED JUNE 30, 2018

			Te	emporarily	Pe	rmanently		
	Un	restricted		Restricted		Restricted		Total
Support and Revenue:		restricted		icoti ioteu		icotricteu .		10141
Parish assessment income	\$	6,750,179	\$	-	\$	-	\$	6,750,179
Contributions and grants		162,759		5,000,404		200,000		5,363,163
Interest and dividend income		1,759,426		137,703		-		1,897,129
Net realized gain on investments		982,416		384,445		-		1,366,861
Net unrealized gain on investments		810,775		362,772		-		1,173,547
Supporting services fees		4,413,550		-		-		4,413,550
Other revenue		4,444,452						4,444,452
	1	19,323,557		5,885,324		200,000		25,408,881
Net assets released from restrictions		4,904,699		(4,904,699)				
Total Support and Revenue	2	24,228,256		980,625		200,000		25,408,881
Expenses:								
Program Services:								
Pastoral		6,862,362		-		-		6,862,362
Church personnel development		1,807,229		-		-		1,807,229
Education		1,638,223		-		-		1,638,223
Cemeteries		659,956		-		-		659,956
Deposit and loan,								
including interest of \$1,148,613		1,801,534		-		-		1,801,534
Diocesan supporting services		6,944,085		-				6,944,085
Total Program Services	1	19,713,389						19,713,389
Supporting Services:								
General and administration		2,743,706		-		-		2,743,706
Institutional advancement		351,569		-		-		351,569
Total Supporting Services		3,095,275		-		-		3,095,275
Total Expenses	2	22,808,664		-		-		22,808,664
Change in net assets before						_		
derivative adjustment		1,419,592		980,625		200,000		2,600,217
Adjustment on interest rate		1,419,592		900,023		200,000		2,000,217
swap agreement		29,462		_		_		29,462
· -				000 605		200.000		
Change in net assets	_	1,449,054		980,625		200,000		2,629,679
Net assets, beginning of year		51,032,827		4,760,596		8,799,081	_	64,592,504
Net assets, end of year	\$ 5	52,481,881	\$	5,741,221	\$	8,999,081	\$	67,222,183

STATEMENT OF ACTIVITIES AND CHANGES IN NET ASSETS (CONTINUED)

YEAR ENDED JUNE 30, 2017

Support and Revenue: Parish assessment income Contributions and bequests Interest and dividend income Net realized gain on investments Net unrealized loss on investments Supporting services fees Other revenue	\$ 6,489,301 156,752 1,994,119 1,435,108 759,141 4,533,072 6,857,575	* - 5,377,438 189,528 509,400 236,421	Permanently Restricted \$ - 200,000	* 6,489,301 5,734,190 2,183,647 1,944,508 995,562 4,533,072 6,857,575
	22,225,068	6,312,787	200,000	28,737,855
Net assets released from restrictions	6,215,451	(6,215,451)		
Total Support and Revenue	28,440,519	97,336	200,000	28,737,855
Expenses: Program Services:				
Pastoral	6,882,536	-	-	6,882,536
Church personnel development	1,787,935	-	-	1,787,935
Education	1,660,003	-	-	1,660,003
Cemeteries Deposit and loan,	491,796	-	-	491,796
including interest of \$961,381	1,580,303	-	-	1,580,303
Diocesan supporting services	6,628,448			6,628,448
Total Program Services	19,031,021			19,031,021
Supporting services:				
General and administration	2,761,121	-	-	2,761,121
Institutional advancement	280,722			280,722
Total Supporting Services	3,041,843			3,041,843
Total Expenses	22,072,864			22,072,864
Change in net assets before derivative adjustment	6,367,655	97,336	200,000	6,664,991
Adjustment on interest rate swap agreement	66,299		-	66,299
Change in net assets	6,433,954	97,336	200,000	6,731,290
Net assets, beginning of year	44,598,873	4,663,260	8,599,081	57,861,214
Net assets, end of year	\$ 51,032,827	\$ 4,760,596	\$ 8,799,081	\$ 64,592,504

STATEMENTS OF CASH FLOWS

YEARS ENDED JUNE 30, 2018 AND 2017

	2018		2017
Cash flows from operating activities:			
Change in net assets	\$	2,629,679	\$ 6,731,290
Adjustments to reconcile change in net assets			
to net cash from operating activities:			
Amortization of bond issue costs		19,869	41,495
Investment income:			
Net realized and unrealized (gain) loss on investments		(2,540,408)	(2,940,070)
Depreciation		1,282,047	1,241,294
(Gain) loss on disposal of property and equipment		-	(795,902)
Changes in assets and liabilities:			
Other receivables - Diocesan entities		(366,503)	(7,704)
Other receivables		(69,925)	11,887
Other assets		36,931	(118,981)
Accounts payable and accrued expenses		76,453	228,094
Interest rate swap agreement		(29,462)	(66,299)
Net cash from operating activities		1,038,681	 4,325,104
Cash flows from investing activities:			
Proceeds from investment transactions		14,075,983	31,911,080
Purchases of investments		(20,628,208)	(31,140,114)
Funding of loans receivable, net of repayments		2,450,157	141,108
Purchases of property and equipment		(6,296,805)	(1,118,203)
Proceeds from sale of property and equipment			963,153
Net cash from investing activities		(10,398,873)	 757,024
Cash flows from financing activities:			
Change in deposits and loan funds payable		13,296,687	6,904,465
Change in payables to other Diocesan entities, net		(1,596)	(189,531)
Payments on construction loans		-	(6,696,328)
Payments on bonds payable		(1,032,480)	(875,555)
Proceeds from bonds payable		-	3,579,503
Net cash from financing activities		12,262,611	 2,722,554
Change in cash and cash equivalents		2,902,419	7,804,682
Cash and cash equivalents, beginning of year		17,415,476	9,610,794
Cash and cash equivalents, end of year	\$	20,317,895	\$ 17,415,476
Supplemental cash flow information:			
Cash paid for interest	\$	2,145,559	\$ 1,953,181

NOTES TO THE FINANCIAL STATEMENTS

JUNE 30, 2018 AND 2017

Note 1—Organization

The Roman Catholic Diocese of Charleston (the "Diocese"), a unit of the Roman Catholic Church, is a corporation sole, organized under the laws of the State of South Carolina under the name Bishop of Charleston. The Diocese comprises the entire state of South Carolina with Charleston as its See city. Founded on July 11, 1820 by Pope Pius VII, it is one of the oldest Catholic dioceses in the United States. There are currently 115 active Catholic parishes and missions across the state and 34 Catholic schools with 28 parochial schools, 4 Diocesan high schools, and one private Catholic high school. There are no shareholders to the corporation, only the holder of the office of Bishop.

The Diocese consists of various distinct operating entities administered through the Diocesan structure. Each entity maintains its own separate accounts and carries on specific services and programs. The various entities can be categorized as follows: the Chancery of the Roman Catholic Diocese of Charleston (the "Chancery"), which includes various Diocesan level programs or activities (pastoral, church personnel development, educational support, and the Diocesan educational offices for Catholic Youth Ministry, Religious Education, and the Catholic Schools Office, Diocesan cemeteries, cooperative investment and lending program, and supporting services involving certain insurance activities, and the Diocesan newspaper, The Miscellany) and Diocesan level administrative support offices; Parishes and Missions; Diocesan Educational Entities; Catholic Charities of South Carolina ("Catholic Charities"); Catholic Community Foundation of South Carolina ("Foundation"); and others. The accompanying financial statements include only the programs and administrative support offices of the Chancery.

Note 2—Summary of significant accounting policies

Basis of Accounting - The financial statements of the Chancery have been prepared on the accrual basis of accounting in accordance with accounting principles generally accepted in the United States of America ("U.S. GAAP"). Accordingly, revenue is recognized when earned rather than when received and expenses are recognized when incurred rather than when paid.

Financial Statement Presentation - The Chancery follows the provisions of the Financial Accounting Standards Board ("FASB") Accounting Standards Codification ("ASC") 958-605, Not-for-Profit Entities, Revenue Recognition, and ASC 958-205, Not-for-Profit Entities, Presentation of Financial Statements.

Revenues are reported as increases in unrestricted net assets unless use of the related assets is limited by donor-imposed restrictions. Expenses are reported as decreases in unrestricted net assets. Gains and losses on investments and other assets or liabilities are reported as increases or decreases in unrestricted net assets, unless their use is restricted by explicit donor stipulation or by law. Expirations of temporary restrictions on net assets (i.e., the donor-stipulated purpose has been fulfilled and/or the stipulated time period has elapsed) are reported as reclassifications between the applicable classes of net assets.

As required by ASC 958, the accompanying financial statements have been prepared to present balances and transactions according to the existence or absence of donor-imposed restrictions. This presentation has been accomplished by classification of fund balances and transactions into the following classes of net assets:

Unrestricted Net Assets - Net assets not subject to donor-imposed stipulations.

NOTES TO THE FINANCIAL STATEMENTS

JUNE 30, 2018 AND 2017

Note 2—Summary of significant accounting policies (continued)

Temporarily Restricted Net Assets - Net assets subject to donor-imposed stipulations that will be met by actions of the Chancery and/or the passage of time. Restrictions may include support of a particular activity, investment for a specified term, or use in a specified future period. When a donor-imposed restriction expires, that is, when a stipulated time restriction ends or purpose restriction is accomplished, temporarily restricted net assets are reclassified to unrestricted net assets. Contributions received with temporary restrictions that are met in the same reporting period are reported as unrestricted support and increase unrestricted net assets.

Permanently Restricted Net Assets - Net assets subject to donor-imposed stipulations that they be maintained permanently by the Chancery. The donors of these assets permit the Chancery to use all or part of the income earned on related investments for general or specific purposes.

Cash and Cash Equivalents - For purposes of the statements of cash flows, the Chancery considers all highly liquid temporary cash investments with a maturity of three months or less when purchased to be cash equivalents, except for the cash investments in the funds managed by investment companies and cash held by the bond trustee.

Receivables from Other Diocesan Entities and Other Receivables - Receivables are stated at amounts the Chancery expects to collect (unpaid principal balances less estimated allowances for doubtful accounts) based on the Chancery's assessment of the financial stability of the respective debtors. Receivables determined by the Chancery not to be collectible are charged off against the respective allowances.

Investments - The Chancery follows the provisions of ASC 958-320, Not-for-Profit Entities, Investments. Under ASC 958-320, investments in marketable securities with readily determinable fair values and all investments in debt securities are reported at their fair values in the statement of financial position. Unrealized gains and losses are included in the changes in net assets. Donor-restricted interest and dividend income are reported as increases in unrestricted net assets if the restrictions are met in the reporting period in which the income and gains are recognized. Investment appreciation (depreciation) and income that is not donor-restricted is reported in the unrestricted fund.

Bond Issuance Costs - Costs incurred in connection with the issuance of bonds were amortized over the term of the bonds and presented with the statements of financial position as a direct deduction from the carrying amount of debt liability, consistent with debt discounts or premiums.

Property and Equipment - Purchases of property and equipment having a unit cost of \$5,000 or more are capitalized at cost. Donated property and equipment are capitalized at their estimated fair value at the date of donation. Depreciation is computed primarily by using the straight-line method of depreciation based on the estimated useful lives of the assets ranging from three to forty years.

Interest Rate Swap Agreement - The Chancery uses an interest rate swap agreement to manage its exposure to interest rate changes with respect to its bonds payable. The interest rate swap agreement is a derivative instrument and as required by ASC 815, *Derivatives and Hedging*, has been reported in the accompanying financial statements at fair value.

Parish Assessment Income - Parish assessment income is recorded as revenue in the year the parishes are assessed. Such revenue is calculated and assessed based upon an approved percentage of each parish's offertory revenue for the preceding year.

NOTES TO THE FINANCIAL STATEMENTS

JUNE 30, 2018 AND 2017

Note 2—Summary of significant accounting policies (continued)

Contributions - Contributions are considered to be unrestricted unless specifically restricted by the donors. Contributions that are restricted by the donors are reported as increases in the temporarily or permanently restricted net assets, depending on the nature of the restriction. When a restriction expires (that is, when a stipulated time restriction ends or purpose restriction is accomplished), temporarily restricted net assets are reclassified to unrestricted net assets and reported in the statements of activities as net assets released from restrictions. Contributions that are restricted by the donor are reported as increases in unrestricted net assets if the restrictions expire (that is, when a stipulated time restriction ends or purpose restriction is accomplished) in the reporting period in which the revenue is recognized.

Investment Income - Investment income consists of the interest income, dividend income, and the realized gains/losses within equities from assets classified as investments in the accompanying financial statements. Interest income consists of the interest earned on assets, other than investments.

Functional Classification of Expenses - Directly identifiable expenses are charged to programs and supporting services and have been summarized on a functional basis in the statements of activities. Accordingly, certain costs have been allocated among the programs and supporting services benefited.

Income Taxes - The Diocese, and accordingly the Chancery, is exempt from federal and state income taxes under certain provisions of Section 501(c)(3) of the Internal Revenue Code and the South Carolina Code of Laws; therefore, no provisions for income taxes have been included in these financial statements.

The FASB provides guidance on the Chancery's evaluation of accounting for uncertainty in income taxes. Management evaluated the Chancery's tax position and concluded that no uncertain tax positions exist that requires adjustment to the financial statements to comply with the provisions of this guidance.

Estimates - The preparation of the financial statements in conformity with U.S. GAAP requires management to make estimates and assumptions that affect certain reported amounts and disclosures. Accordingly, actual results could differ from those estimates. Areas requiring significant estimates include the allowance for doubtful accounts and the functional allocation of expenses. It is at least reasonably possible that the significant estimates used will change within the next year.

Reclassifications – A reclassification has been made to the June 30, 2017 financial statement presentation to correspond to the current year's format. In order to provide a more accurate presentation of funds held in trust by affiliate, \$32,815,186 of investments were reclassified to pooled investments (funds held in trust by affiliate). Total assets, liabilities, net assets, and change in net assets are unchanged due to this reclassification.

Recent Accounting Pronouncements – In May 2014, the FASB issued Accounting Standards Update ("ASU") 2014-09, Revenue from Contracts with Customers. The standard's core principle is that a company will recognize revenue when it transfers promised goods or services to customers in an amount that reflects the consideration to which the company expects to be entitled in exchange for those goods or services. This standard also includes expanded disclosure requirements that result in an entity providing users of financial statements with comprehensive information about the nature, amount, timing, and uncertainty of revenue and cash flows arising from the entity's contracts with customers. The standard is effective for annual reporting periods beginning after December 15, 2018. The Chancery is currently in the process of evaluating the impact of adoption of this ASU on the financial statements.

NOTES TO THE FINANCIAL STATEMENTS

JUNE 30, 2018 AND 2017

Note 2—Summary of significant accounting policies (continued)

In February 2016, the FASB issued ASU 2016-02, *Leases*. The standard requires all leases with lease terms over 12 months to be capitalized as a right-of-use asset and lease liability on the combined balance sheet at the date of lease commencement. Leases will be classified as either finance or operating. This distinction will be relevant for the pattern of expense recognition in the income statement. This standard will be effective for the calendar year ending December 31, 2020. The Chancery is currently in the process of evaluating the impact of adoption of this ASU on the financial statements.

On August 18, 2016, the FASB issued ASU 2016-14, *Not-for-Profit Entities (Topic 958) - Presentation of Financial Statements of Not-for-Profit Entities.* The ASU provides for a variety of changes to the presentation of the financial statements of not-for-profit entities, including changing from three classes of net assets to two classes of net assets, enhancing disclosure requirements related to liquidity concerns and endowment management, a requirement to present expenses classified by both their nature and their function and other changes to presentation and disclosure. ASU 2016-14 is effective for fiscal years beginning after December 15, 2017, and early adoption is permitted. The Chancery is presently evaluating the impact of the ASU on the financial statements of the Chancery.

Note 3—Cash and cash equivalents

Cash consists of interest-bearing checking accounts, savings accounts, money-market accounts, and certificates of deposit with a maturity of three months or less when purchased. The Chancery places its cash and cash equivalents on deposit with financial institutions in the United States. The Federal Deposit Insurance Corporation covers \$250,000 for substantially all depository accounts. The Chancery from time to time may have amounts on deposit in excess of the insured limits. As of June 30, 2018, the Chancery had \$20,481,479, which exceeded these insured amounts.

Note 4—Investments and funds held in trust by affiliate

At June 30, 2018 and 2017, Chancery investments totaling \$34,285,932 and \$32,815,186, respectively, are maintained in funds managed by the Foundation and \$14,724,656 and \$7,102,769, respectively, are managed by other investment companies.

In accordance with ASC 820, Fair Value Measures and Disclosures, the Chancery's investments are stated at fair value. Fair value is defined as the price that would be received to sell an asset or paid to transfer a liability in an orderly transaction between market participants at the measurement date. ASC 820 also establishes a fair value hierarchy which requires an entity to maximize the use of observable inputs and minimize the use of unobservable inputs when measuring fair value. The standard describes three levels of inputs that may be used to measure fair value:

- Level 1 Quoted prices in active markets for identical assets or liabilities.
- Level 2 Observable inputs other than Level 1 prices, such as quoted prices for similar assets or liabilities; quoted prices in markets that are not active; or other inputs that are observable or can be corroborated by observable market data for substantially the full term of the assets or liabilities.
- Level 3 Unobservable inputs that are supported by little or no market activity and that are significant to the fair value of the assets or liabilities.

The Chancery's investments are valued at fair value under Level 1 inputs at June 30, 2018 and 2017.

NOTES TO THE FINANCIAL STATEMENTS

JUNE 30, 2018 AND 2017

Note 4—Investments and funds held in trust by affiliate (continued)

Investments along with their cost, fair value, and net unrealized gain at June 30, 2018 are as follows:

	Cost	Fair Value	 t Unrealized Gain (Loss)
Cash with investment companies	\$ 667,016	\$ 667,016	\$ -
Mutual funds	15,274,963	14,724,656	(550,307)
Corporate and government debt securities	9,292,966	9,151,494	(141,472)
Equity securities	20,267,088	 24,467,422	4,200,334
	\$ 45,502,033	\$ 49,010,588	\$ 3,508,555

Investments along with their cost, fair value and net unrealized gain at June 30, 2017 are as follows:

	 Cost	Fair Value	 t Unrealized Gain (Loss)
Cash with investment companies	\$ 486,068	\$ 486,068	\$ -
Mutual funds	7,328,842	7,102,769	(226,073)
Corporate and government debt securities	9,217,053	9,189,121	(27,932)
Equity securities	20,168,299	23,137,223	2,968,924
Publicly traded partnerships	 3,094	2,774	(320)
	\$ 37,203,356	\$ 39,917,955	\$ 2,714,599

Note 5—Receivables from other Diocesan entities

Loans Receivable - Loans receivable consist of the loans made under the lending program of the Chancery. The loans are primarily due from parishes and schools in varying amounts through 2032 and bear interest at fixed and variable rates which range from 2.25% to 6.28% at June 30, 2018 and 2017. The Chancery's current lending program primarily issues new loans with interest rates based upon the one-month LIBOR rate plus 1.5%; these new loans generally also bear a floor to the variable rate which is generally 4.5%. The loans are stated at their unpaid balances less estimated allowances for doubtful accounts of \$285,921 at June 30, 2018 and 2017. The Chancery has approximately 40 loans to parishes and schools, which are payable on a monthly basis. The Chancery was not aware of any of these loans that were delinquent at June 30, 2018 and 2017.

NOTES TO THE FINANCIAL STATEMENTS

JUNE 30, 2018 AND 2017

Note 5—Receivables from other Diocesan entities (continued)

Scheduled future principal payments under loans due from parishes and schools at June 30, 2018 are as follows:

2019	\$ 1,873,894
2020	1,716,354
2021	1,534,730
2022	1,362,232
2023	1,242,131
Thereafter	24,843,684
Undetermined*	 7,651,384
	40,224,409
Less allowance for doubtful accounts	285,921
	\$ 39,938,488

^{*} Balances with undetermined payment dates are associated with parish construction loans that will amortize at the completion of construction.

Other Receivables - The Diocese obtains blanket property and liability insurance and contracts for health insurance for the Chancery and certain other Diocesan entities and affiliates. The Chancery pays the premiums and bills the Diocesan entities for their portion of the property and liability insurance premiums. In addition, the Chancery bills parishes for their annual parish assessments. Receivables related to these billings and accrued interest on loans receivable principally comprise the other receivables from other Diocesan entities. These receivables are stated at their unpaid balances less estimated allowances for doubtful accounts of \$3,450 and \$3,911 at June 30, 2018 and 2017, respectively.

Note 6—Other receivables

Other receivables are comprised of the following at June 30:

	 2018	 2017
Cemetery and miscellaneous other receivables	\$ 275,032	\$ 232,534
Less allowance for doubtful accounts	(67,401)	(94,828)
	\$ 207,631	\$ 137,706

NOTES TO THE FINANCIAL STATEMENTS

JUNE 30, 2018 AND 2017

Note 7—Other assets

Other assets are comprised of the following at June 30:

	2018		2017
Cash surrender value life insurance	\$	375,142	\$ 360,133
Prepaid insurance and expenses		429,334	386,078
Accrued interest		321,121	452,213
Catholic Umbrella Pool member balance		927,331	884,898
Security deposits		605	 7,142
	\$	2,053,533	\$ 2,090,464

Note 8—Property and equipment

Property and equipment consist of the following at June 30:

	2018			2017	
Land and land improvements	\$	13,369,047	\$	8,875,682	
Buildings		29,870,469		29,145,254	
Leasehold improvements		654,871		510,259	
Furniture, equipment, and vehicles		3,101,615		2,867,521	
Projects in progress		791,262		91,744	
		47,787,264		41,490,460	
Less accumulated depreciation		9,502,140		8,220,094	
	\$	38,285,124	\$	33,270,366	

Depreciation expense recognized for the years ended June 30, 2018 and 2017 was \$1,282,047 and \$1,241,294, respectively. Projects were in process at June 30, 2018 and 2017. No interest was capitalized for the years ended June 30, 2018 and 2017.

Note 9—Indebtedness

In November 2013, the Chancery entered into a loan to finance the construction of new administrative buildings and a chapel. This total unpaid principal balance associated with this loan was paid during the 2017 year.

In January 2015, a tax-exempt bond in the principal amount of up to \$25,000,000 was issued on behalf of the Diocese through the South Carolina Jobs - Economic Development Authority ("JEDA") to South State Bank in order to finance the acquisition, construction, equipping, and furnishing of certain educational facilities in the Diocese. See Note 1 for information on the Diocese organizational structure.

Total interest charged to expense for the years ended June 30, 2018 and 2017 was \$597,110 and \$733,565, respectively.

NOTES TO THE FINANCIAL STATEMENTS

JUNE 30, 2018 AND 2017

Note 9—Indebtedness (continued)

The balances of construction loans and bonds payable consist of the following at June 30:

		2018		2017
\$25,000,000 tax-exempt JEDA bond with a maturity date of August 1, 2026. The annual interest rate is 2.49% through January 2025 and 3.49% from February 2025 to August 2026. Interest only payments were made monthly through August 1, 2016. Monthly principal and interest payments of \$135,799 are made through February 1, 2025. One final payment will be made for all unpaid principal and accrued interest at maturity on August 1, 2026.	\$	22 004 065	·	24 124 445
interest at maturity on August 1, 2020.	Φ	23,091,965	\$	24,124,445
		23,091,965		24,124,445
Less unamortized debt issuance costs		(160,617)		(180,486)
		22,931,348		23,943,959
Less current maturities		(1,058,727)		(1,032,373)
	\$	21,872,621	\$	22,911,586
Future maturities of the note at June 30, 2018 are as follows:				
Years Ending June 30,				
2019			\$	1,058,727
2020				1,084,274
2021				1,113,460
2022				1,141,897
2023				1,171,061
Thereafter				17,522,546
Present value of future maturities			\$	23,091,965

The bond is secured by a first lien mortgage on the related construction premises, and is subjected to certain restrictive covenants. As of June 30, 2018, the Diocese was not aware of any violations of the covenants.

Note 10—Interest rate swap agreement

In February 2001, the Diocese entered into an interest rate swap agreement with Bank of America having a stated fixed interest rate of 3.96% on the outstanding bonds payable for the period from February 15, 2001 through September 1, 2018. Interest expense on the bonds under the bond document and interest rate swap agreement is included as part of the deposit and loan interest expense in the accompanying statements of activities and changes in net assets.

NOTES TO THE FINANCIAL STATEMENTS

JUNE 30, 2018 AND 2017

Note 10—Interest rate swap agreement (continued)

The Chancery uses the interest rate swap agreement to manage its exposure to interest rate changes with respect to its bonds payable and is not intended for speculative purposes. The interest rate swap is a derivative instrument, which matures in September 2018. ASC 815, *Derivatives and Hedging*, requires that all derivative instruments be reported at fair value. At June 30, 2018 and 2017, the fair value of the swap agreement was a liability of \$5,022 and \$34,484, respectively, and is reflected in the accompanying statements of financial position as a liability. The changes in the fair value of the swap agreement for 2018 and 2017 are reflected in the statements of activities as an increase in unrestricted net assets of \$29,462 and \$66,299, respectively, and identified as "adjustment on interest rate swap agreement". Although the interest rate swap agreement is still outstanding, the related bond has been repaid.

This interest rate swap agreement requires the Diocese and, effectively, the Chancery to maintain unrestricted cash and cash equivalents, government-backed securities, and equities in an amount not less than \$1,000,000.

Note 11—Investment expenses

Expenses relating to investment income, including custodial fees and investment advisory fees, were \$222,968 and \$191,134 for 2018 and 2017, respectively, and have been netted against investment income in the accompanying statements of activities and changes in net assets.

Note 12—Retirement plan

The Diocese has a contributory retirement plan covering substantially all Diocesan employees, including Chancery employees. After one year of service, the employer contributes 5% of the employee's monthly pay for a participating employee contributing a minimum of 3% of monthly pay. The contributions are limited to the maximum annual amounts allowed by the Internal Revenue Service ("IRS"). In 2018 and 2017, the Chancery made contributions to the lay retirement plan for its employees of \$161,345 and \$162,766, respectively.

In addition, the Diocese maintains the Diocese of Charleston Pension Plan for Priests (the "Plan") for the benefit of all eligible priests, as defined in the Plan provisions, working in the Diocese. The Plan is a defined benefit plan providing benefits to eligible participants in accordance with the Plan provisions. Effective January 1, 2007, the Plan was amended to (a) conform to Section 401(a) of the Internal Revenue Code; (b) allow international priests to be eligible to participate in the Plan; (c) reduce the vesting period; (d) reduce the required number of years for normal retirement benefits; and (e) provide for the proration of normal retirement benefits for years less than 20. The Plan was also amended in 2011 and again in 2012, to include a burial benefit. The Plan was amended again in 2015 to be in compliance with IRS Publication 794.

The funding of the Plan is provided by the respective Diocesan entities (Chancery, parishes and missions, and other Diocesan entities) which are served by the eligible priests of the Diocese. For 2018 and 2017, the funding for the Plan was \$700 per month for each active eligible priest. In 2018 and 2017, the Chancery made contributions to the Plan of \$46,000 and \$52,239, respectively, for the eligible priests assigned to the Chancery. The Chancery recognizes pension expense based upon the funding established for the Plan.

NOTES TO THE FINANCIAL STATEMENTS

JUNE 30, 2018 AND 2017

Note 12—Retirement plan (continued)

ASC 715-20, Compensation-Retirement Plan, Defined Benefit Plan, requires certain reporting and disclosures with respect to defined benefit plans such as the Diocesan Priests' Retirement Plan. It is not practical to separate such reporting and disclosures for the Chancery or the other Diocesan operating entities participating in the Plan. For purposes of the Chancery's financial statements, the Plan is considered a multi-employer pension plan and the reporting and disclosures limited to the information provided in the preceding paragraph. The Diocese did obtain an actuarial valuation of the Plan as of June 30, 2018 and 2017, which reported that the present value of the accumulated plan benefits was exceeded by the Plan's assets by \$2,191,860 and \$1,868,525, respectively. Based on the funding of \$700 per month for each eligible and active priest, contributions to the Plan for the year ended June 30, 2018 and 2017 are estimated at approximately \$840,000 and \$814,800, respectively, and exceed the estimated benefit payments of approximately \$543,705 and \$545,980, respectively. Effectively, the Chancery is a guarantor of the Plan's obligations. See Note 7 for balances at June 30, 2018 and 2017 included in other assets.

Note 13—Designations of unrestricted net assets

The Bishop has chosen to place the following designations on unrestricted net assets at June 30:

	2018			2017
Designated reserve for property insurance deductible/self insured retention	\$	3,819,591	\$	3,667,467
Designated for perpetual care of the St. Lawrence and Holy Cross cemeteries		5,151,080		4,953,454
Designated for long-term investments		14,175,260		13,690,849
Designated for buildings and equipment		13,623,565		12,876,266
	\$	36,769,496	\$	35,188,036

Note 14—Temporarily restricted net assets

Temporarily restricted net assets consist of the following at June 30:

 2018	2017		
\$ 2,486,571	\$	1,901,006	
1,551,142		1,564,385	
 1,703,508		1,295,205	
\$ 5,741,221	\$	4,760,596	
\$	\$ 2,486,571 1,551,142 1,703,508	\$ 2,486,571 \$ 1,551,142 1,703,508	

NOTES TO THE FINANCIAL STATEMENTS

JUNE 30, 2018 AND 2017

Note 15—Endowments

The Chancery's endowments consist of several funds established for a variety of purposes. The endowments include donor-restricted endowments funds. As required by U.S. GAAP, the net assets associated with the endowments are classified and reported based on the existence or absence of donor imposed restrictions.

Interpretation of Relevant Law - The Chancery has interpreted the State of South Carolina's enacted version of the Uniform Prudent Management of Institutional Funds Act ("UPMIFA") as requiring the preservation of the fair value of the original gift, as of the gift date of the donor-restricted endowment funds absent explicit donor stipulations to the contrary. As a result of this interpretation, the Chancery classifies as permanently restricted net assets the original value of the gifts donated to the endowment and the original value of subsequent gifts to the endowment. The remaining portion of the donor-restricted fund that is not classified as permanently restricted net assets is classified as temporarily restricted until those amounts are appropriated for expenditure by the Chancery in a manner consistent with the standards of prudence prescribed by UPMIFA.

In accordance with UPMIFA, the Chancery considered the following factors in making their determination to appropriate or accumulate endowment funds:

- 1. The duration and preservation of the funds
- 2. The purpose of the donor-restricted endowment fund
- 3. General economic conditions
- 4. The possible effect of inflation and deflation
- 5. The expected total return from income and appreciation of investments
- 6. Other resources of the Chancery
- 7. Investment policies of the Chancery

The following tables present the Chancery's endowment net asset classification and composition.

Endowment net assets composition by type of fund at June 30, 2018:

	Unrest	Unrestricted		emporarily Restricted	ermanently Restricted	Total		
Donor-restricted								
endowment funds	\$	-	\$	1,703,508	\$ 8,999,081	\$	10,702,589	
Total funds	\$		\$	1,703,508	\$ 8,999,081	\$	10,702,589	

Endowment net assets composition by type of fund at June 30, 2017:

	Unrest	Unrestricted		Temporarily Restricted		Permanently Restricted		Total	
Donor-restricted									
endowment funds	\$	-	\$	1,295,205	\$	8,799,081	\$	10,094,286	
Total funds	\$	-	\$	1,295,205	\$	8,799,081	\$	10,094,286	

NOTES TO THE FINANCIAL STATEMENTS

JUNE 30, 2018 AND 2017

Note 15—Endowments (continued)

Permanently restricted net assets consist of the following at June 30:

	2018			2017	
Third World Ministry endowment	\$	647,769	\$	647,769	
Synod endowment		1,500,000		1,500,000	
St. Mary's education fund endowment		50,000		50,000	
Miscellaneous endowment fund		56,026		56,026	
Cathedral maintenance and endowment		540,427		540,427	
Infirm priests endowment		57,359		57,359	
Hispanic ministry endowment		2,000,000		2,000,000	
Seminarian education fund		1,010,000		1,010,000	
St. Elizabeth Ann Seton Catholic education endowment		3,137,500		2,937,500	
	\$	8,999,081	\$	8,799,081	

Funds with Deficiencies - From time to time, the fair value of assets associated with individual donor-restricted endowment funds may fall below the level that the donor or UPMIFA requires the Chancery to retain as a fund of perpetual duration. No such deficiencies existed at June 30, 2018 or 2017.

Strategies Employed for Achieving Investment Objectives - The Chancery follows an investment policy with long-term growth as the main objective. The Chancery relies on a total return strategy in which investment returns are achieved through both capital appreciation (realized and unrealized) and current yield (interest and dividends). The Chancery utilizes a diversified asset allocation, with greater emphasis on equity-based investments, to achieve its long-term return objectives within prudent risk constraints.

Spending Policy and How the Investment Objectives Relate to Spending Policy - The Chancery has a policy of appropriating for distribution each year, as determined by the investment committee and approved by the Bishop, 5% of its endowment funds average fair value over the prior 36 months (or since inception if shorter) as of June 30 (measurement date) each year. In establishing these policies, the Chancery considered the expected return on its endowment. Accordingly, the Chancery expects the current spending policy to allow its endowment to maintain its purchasing power by growing at a rate equal to planned payouts. Additional real growth will be provided through new gifts and excess investment return.

NOTES TO THE FINANCIAL STATEMENTS

JUNE 30, 2018 AND 2017

Note 15—Endowments (continued)

Changes in endowment net assets for the year ended June 30, 2018 are as follows:

	Unrestricted		emporarily Restricted	ermanently Restricted	Total	
Endowment net assets, beginning of year	\$	-	\$ 1,295,205	\$ 8,799,081	\$ 10,094,286	
Total investment return		-	884,921	-	884,921	
Contributions		-	-	200,000	200,000	
Appropriation of endowment assets for expenditure			(476,618)	-	(476,618)	
Endowment net assets, end of year	\$	-	\$ 1,703,508	\$ 8,999,081	\$ 10,702,589	

Changes in endowment net assets for the year ended June 30, 2017 are as follows:

	Unrestricted		emporarily Restricted	ermanently Restricted	Total	
Endowment net assets, beginning of year	\$	-	\$ 866,702	\$ 8,599,081	\$	9,465,783
Total investment return		-	935,349	-		935,349
Contributions		-	-	200,000		200,000
Appropriation of endowment assets for expenditure		-	(506,846)	_		(506,846)
Endowment net assets, end of year	\$		\$ 1,295,205	\$ 8,799,081	\$	10,094,286

Note 16—Related party transactions

The Chancery has entered into an agreement to lease certain land in Mt. Pleasant, South Carolina to East Cooper Community Outreach ("ECCO"), a non-profit organization associated with a Diocesan parish. The land lease is for a period of 50 years, ending in 2052, at \$1 per year, with ECCO being responsible for all costs relative to the property and the operation of an ecumenical outreach center thereon.

Catholic Charities leases certain office space in Columbia, South Carolina from the Chancery. Total rental income recorded for this property is \$-0- and \$36,000 for June 30, 2018 and 2017, respectively, and is included in other revenue in the statements of activities.

The Chancery provides administrative, professional, and other support to Catholic Charities which is not reflected in these financial statements. The Chancery also provides direct financial support to Catholic Charities through the Bishop's stewardship appeal of \$985,000 and \$900,000 for the years ended June 30, 2018 and 2017, respectively, and is included in pastoral program expense in the statements of activities and changes in net assets.

NOTES TO THE FINANCIAL STATEMENTS

JUNE 30, 2018 AND 2017

Note 16—Related party transactions (continued)

The Chancery provides administrative support for St. Thomas Aquinas Funding Organization, St. Clare's Home, and the Catholic Community Foundation of South Carolina, which are 501(c)(3) organizations. Income from administrative support for St. Thomas Aquinas Funding Organization was \$-0- and \$3,073 for the years ended June 30, 2018 and 2017, respectively. Administrative support for St. Clare's Home and the Catholic Community Foundation of South Carolina was provided at no charge.

As described in Note 4, the Foundation holds certain investments in trust on behalf of the Chancery. The Foundation is an affiliate and related party.

Note 17—Contingencies

Various legal and other actions are pending against the Diocese and, effectively, the Chancery which involve claims for damages, as well as other types of relief, relative to the actions of certain personnel of the Diocese of Charleston. Counsel for the Diocese has advised that there are significant uncertainties with respect to these legal and other actions, and that the ultimate outcome from such legal and other actions pending against the Diocese cannot presently be determined. Accordingly, no provision for any liability that may result from these matters has been made in the accompanying financial statements.

As more fully discussed in the Note 12, the Diocese obtained an actuarial valuation of the Diocesan Priests' Retirement Plan (the "Plan") which reported that the Plan's assets exceeded liabilities at June 30, 2018 by \$2,191,860. Effectively, the Chancery is a guarantor of the Plan's obligations and the impact of future market, credit, and other conditions could impact the excess or deficit of these Plan's assets to liabilities.

The Diocese obtains blanket property and liability insurance coverage for the Chancery and certain other Diocesan entities and affiliates. The Chancery pays the premiums and bills the Diocesan entities for their portion of the premiums. Under the Diocese's property and liability insurance coverage, the self-insured retention of the Chancery has an annual aggregate (stop loss) of \$750,000 at June 30, 2018 and 2017. The Chancery has designated net assets in the amount of \$3,819,591 and \$3,667,467 for property insurance deductible and self-insurance reserves at June 30, 2018 and 2017, respectively (see Note 13).

Note 18—Subsequent events

In August 2018 certain real estate located in downtown Charleston, South Carolina owned by the Chancery was sold for \$6.250,000.

The Chancery has evaluated subsequent events through October 15, 2018, which is the date these financial statements were available to be issued.